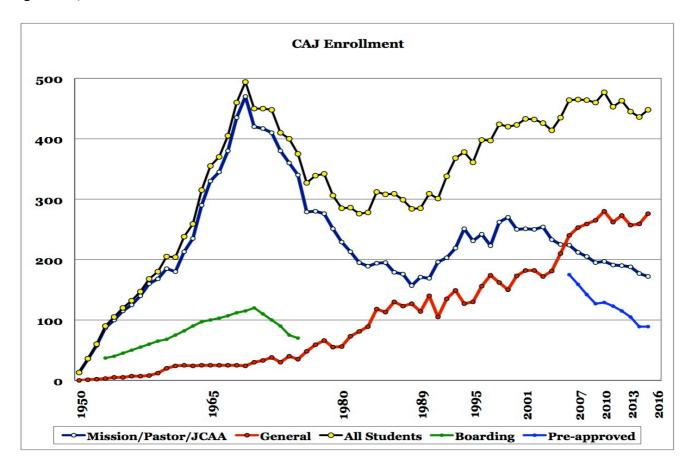
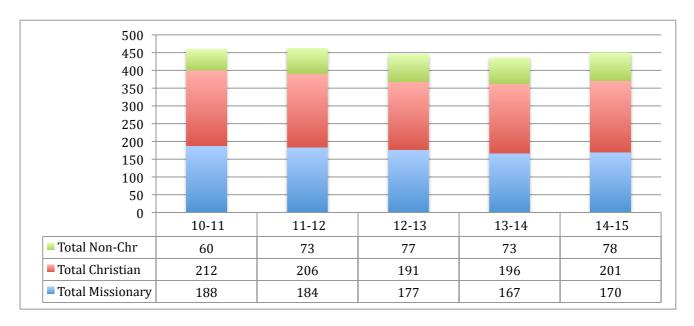
Enrollment History

In recent years, the school's enrollment has been over 430, with a decreasing number of students from mission/pastor/JCAA families and with an increasing number of students from business families (see "general"). Enrollment has decreased since 2010.



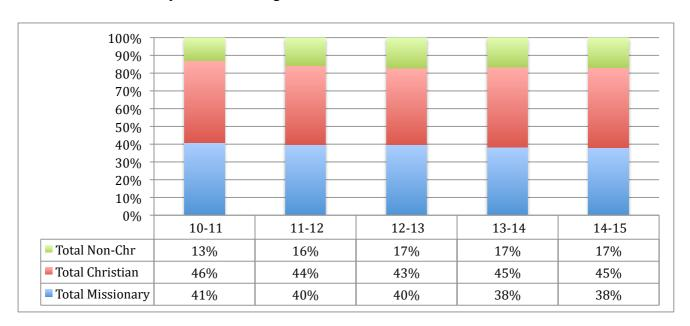
Number of Students by Admissions Category

Since SY 2010-2011, the number of students from non-Christian homes has increased while the number of students from Christian homes and missionary homes has decreased.



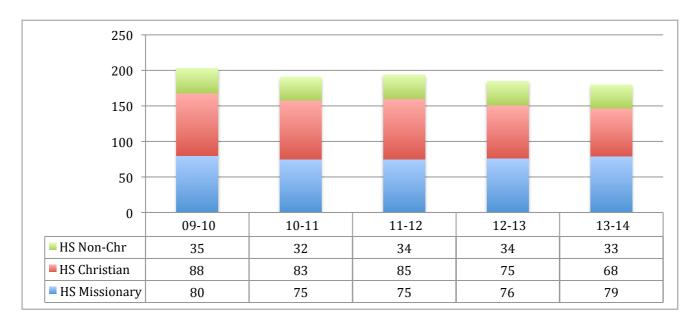
Percentage of Students by Admissions Category

Since SY 2010-2011, the percentage of students from non-Christian homes has increased, the percentage of students from Christian homes has ranged from 43% to 46% and the percentage of students from missionary homes has ranged from 38% to 41%.



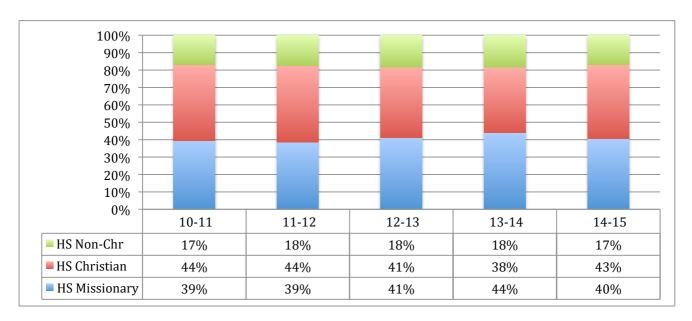
Number of High School Students by Admissions Category

Since SY 2010-2011, the number of students from non-Christian homes and from missionary homes has remained steady while the number of students from Christian homes has decreased.



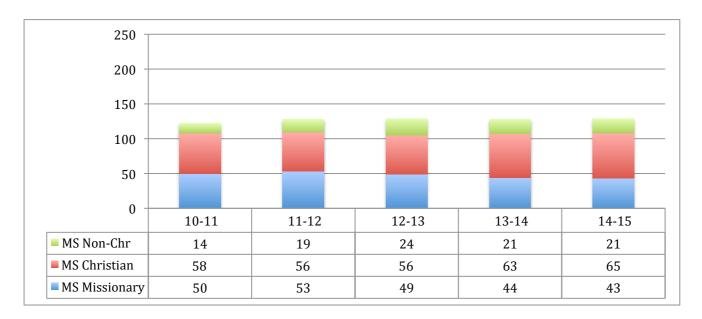
Percentage of High School Students by Admissions Category

Since SY 2010-2011, the percentage of students from non-Christian homes has remained steady, the percentage of students from Christian homes has ranged from 38% to 44%, and the percentage of students from missionary homes has ranged from 39% to 44%.



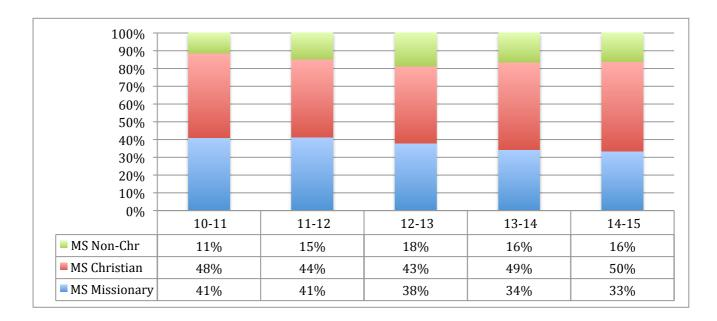
Number of Middle School Students by Admissions Category

Since SY 2010-2011, the number of students from non-Christian homes has increased, the number of students from Christian homes has increased, and the number of students from missionary homes has decreased.



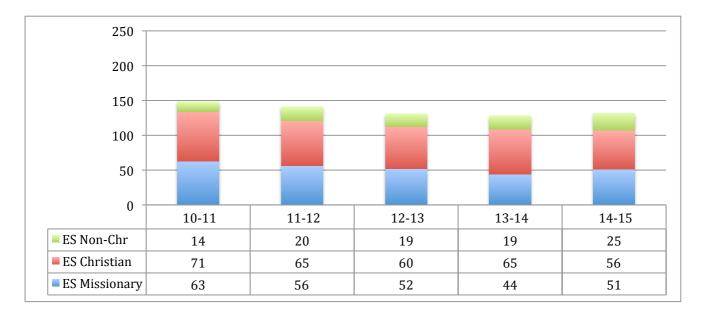
Percentage of Middle School Students by Admissions Category

Since SY 2010-2011, the percentage of students from non-Christian homes has ranged increased, the percentage of students from Christian homes has ranged from 43% to 50% and the number of students from missionary homes has decreased.



Number of Elementary Students by Admissions Category

Since SY 2010-2011, the number of students from non-Christian homes has increased while the number of students from Christian homes and missionary homes has decreased.



Percentage of Elementary Students by Admissions Category

Since SY 2010-2011, the percentage of students from non-Christian homes has increased, the percentage of students from Christian homes has ranged from 42% to 51%, and the percentage of students from missionary homes has decreased.

